DIN RAIL MOUNTING µP BASED SENSORS











- Models with low response time: 100 μs
- Sensor guided fibre alignment and Teach-in setting
- M8 connector or cable with Remote function
- Patent-covered CLEARLOCK[™] fibre fixing system

TEN SERIES

The **TEN** series has been developed to guarantee the best performances with the extremely various plastic fibre-optic accessories.

Different models are available: models with 1.5 kHz switching frequency for the longer operating distances, or 5 kHz models with only 100 µs response time and double red/green selectable emission, that can be also used as contrast sensors to detect coloured marks.

The setting is obtained by means of a SET push-button and thanks to a tri-colour LED that guides the operations, signalling the correct optic fibre alignment.

Moreover a 2 bit anti-interference system that, within the response time, uses another confirmation pulse before switching the output and a special high-sensitivity amplification circuit to also detect transparent objects are present.

The exclusive patent-covered $CLEARLOCK^{TM}$ solution allows the visible verification of the correct fibre-optic insertion, as well as the identification of the light sources.

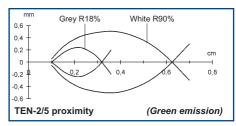


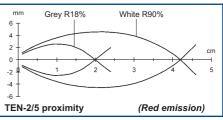


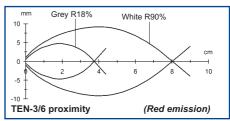
TECHNICAL DATA

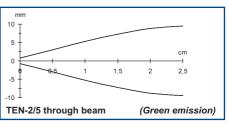
Power supply:	12 24 Vdc ±10%, reverse polarity
	protection
Consumption:	. 60 mA max.
Light emission:	selectable green 565 nm or red 660 nm
	only red 660 nm (TEN 3/6)
Diffuse proximity operating distance:	. 1 6 mm (TEN2/5 green emission)
	1 40 mm (TEN2/5 red emission)
	0 75 mm (TEN3/6 red emission)
Through beam operating distance:	. 0 25 mm (TEN2/5 green emission)
	0 180 mm (TEN2/5 red emission)
	0 300 mm (TEN3/6 red emission)
Setting:	. automatic with SET push-button
	Remote by cable
Indicators:	. yellow OUTPUT LED
	3 colour SET/ERROR LED
	green TIMER LED (TEN 2/5)
Output type:	. NPN or PNP, open collector
Saturation voltage:	. 1 V max. (NPN vers.)
	2 V max. (PNP vers.)
Output current:	. 100 mA max., short-circuit protection
Response time:	100 μs max. (TEN 2/5)
	333 μs max. (TEN 3/6)
Switching frequency:	. 5 KHz max. (TEN 2/5)
	1.5 KHz max. (TEN 3/6)
Timing function:	. , ,
Operating mode:	-
Connection:	. M8 4-pole connector (TEN 5/6)
	2 m Ø 4.5 mm cable (TEN 2/3)
Electrical protection:	
Mechanical protection:	. IP65
Housing material:	' '
Weight:	. 30 g max. (connector vers.)
	115 g max. (cable vers.)
Operating temperature:	
Storage temperature:	
Reference standard:	
Certifications:	. CE c(UL) US LISTED

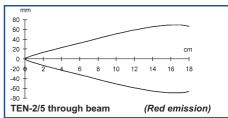
DETECTION DIAGRAMS

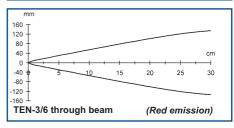












The operating distances indicate the detection distance with standard fibre-optics (refer to OF series) and excess gain 2.

The detection diagrams indicate the typical operating distance with excess gain 1.







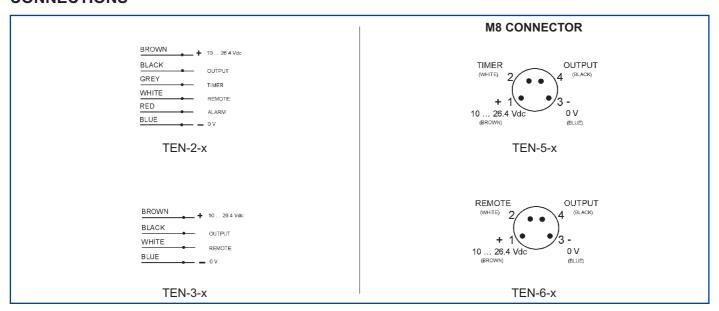




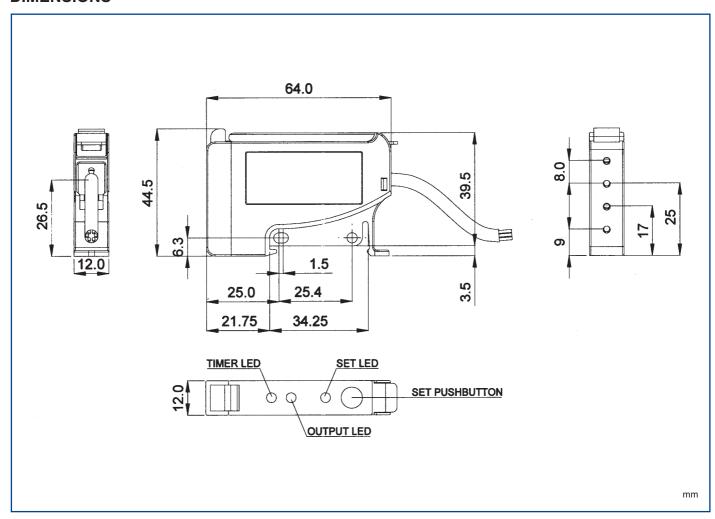




CONNECTIONS



DIMENSIONS





MODEL SELECTION AND ORDER INFORMATION

MODEL	CONNECTION	OUTPUT	FREQUENCY	CODE N°
TEN-2-N	6-pole cable	NPN	5 KHz	950451000
TEN-2-P	6-pole cable	PNP	5 KHz	950451010
TEN-3-N	4-pole cable	NPN	1.5 KHz	950451040
TEN-3-P	4-pole cable	PNP	1.5 KHz	950451050
TEN-5-N	M8 4-pole connector	NPN	5 KHz	950451020
TEN-5-P	M8 4-pole connector	PNP	5 KHz	950451030
TEN-6-N	M8 4-pole connector	NPN	1.5 KHz	950451060
TEN-6-P	M8 4-pole connector	PNP	1.5 KHz	950451070

ACCESSORY SELECTION AND ORDER INFORMATION

MODEL	DESCRIPTION	CODE N°
ST-505	1 pc 'L' shaped fixing bracket	95ACC1300
CRD-5000	1 pc DIN rail fixing bracket	95ACC1290

Please refer also to Sensor Accessories

Distributed by:

HEADQUARTERS

DATASENSOR SpA

via Lavino, 265 - 40050 Monte San Pietro, BO - Italy Tel. +39 051/6765611 • Fax +39 051/6759324 www.datasensor.com • e-mail info@datasensor.com

Datasensor SpA endeavours to continuously improve and renew its products; for this reason the technical data and contents of this catalogue may undergo variations without prior notice. For correct installation and use Datasensor SpA can guarantee only the data indicated in the instruction manual supplied with the products.

Printed in Italy in July 2005 Rev. 02